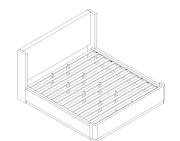


ITEM NO.: 2396BEK-1 / 2396LGK-1 California/Eastern King Headboard 2396BEK-3CK / 2396LGK-3CK California King Footboard with Rails & Slats



Thank you for purchasing this product. Please take time to read and follow the instructions below. Check that you have all parts and hardware before assembly. Parts apparently missing are often found in the packing materials. If you do not have all the parts listed, have your dealer contact us and they be sent to you immediately.

It is recommended to install protective pads under all legs and support to avoid damage or scratches when placing furniture on a wood floor or orther hard surface, and to limit Indentation and prevent discoloration if placing on carpet.

2396BEK-1 / 2396LGK-1 PARTS LISTS				
NO.	SKETCH	DESCRIPTION	QTY	
Α		Headboard	1 PC	
В		LSF Post Leg	1 PC	
С		RSF Post Leg	1 PC	

2396BEK-3CK / 2396LGK-3CK PARTS LISTS				
NO.	SKETCH	DESCRIPTION	QTY	
D		RSF Side Rail	1 PC	
E		LSF Side Rail	1 PC	
F		Footboard	1 PC	
G	←	Slat Support Leg	10 PCS	
Н		Slat Roll	1Roll/ 13 PCS	
I		Cleat	2 PCS	
J		Cap Rail	2 PCS	

	2396BEK-1 / 2396LGK-1 HARDWARE LISTS						
NO.	SKETCH	DESCRIPTION	SIZE	QTY			
1	0	Bolt	Ø5/16" x 2-3/16"	6 PCS			
2	0	Spring Washer	Ø5/16"	6 PCS			
3	0	Flat Washer	Ø5/16"	6 PCS			
12		Allen Key	#4 x 4"	1 PC			

2396BEK-3CK / 2396LGK-3CK HARDWARE LISTS				
NO.	SKETCH	DESCRIPTION	SIZE	QTY
4	C	Full - Thread Bolt	Ø5/16" x 3-5/32"	8 PCS
5	@	Curve Washer	Ø5/16" x 1-3/16"	8 PCS
6	6	Hex Nut	Ø5/16"	8 PCS
7	0	Bolt	Ø1/4" x 2"	20 PCS
8	0	Spring Washer	Ø1/4"	10 PCS
9	0	Flat Washer	Ø1/4"	10 PCS
10	× minimini	Screw	#4 x 1-1/4"	26 PCS
11	* DHIMIMIND	Screw	#4 x 1-3/4"	4 PCS
12		Allen Key	#4 x 4"	1 PC
13		Open Wrench		1 PC

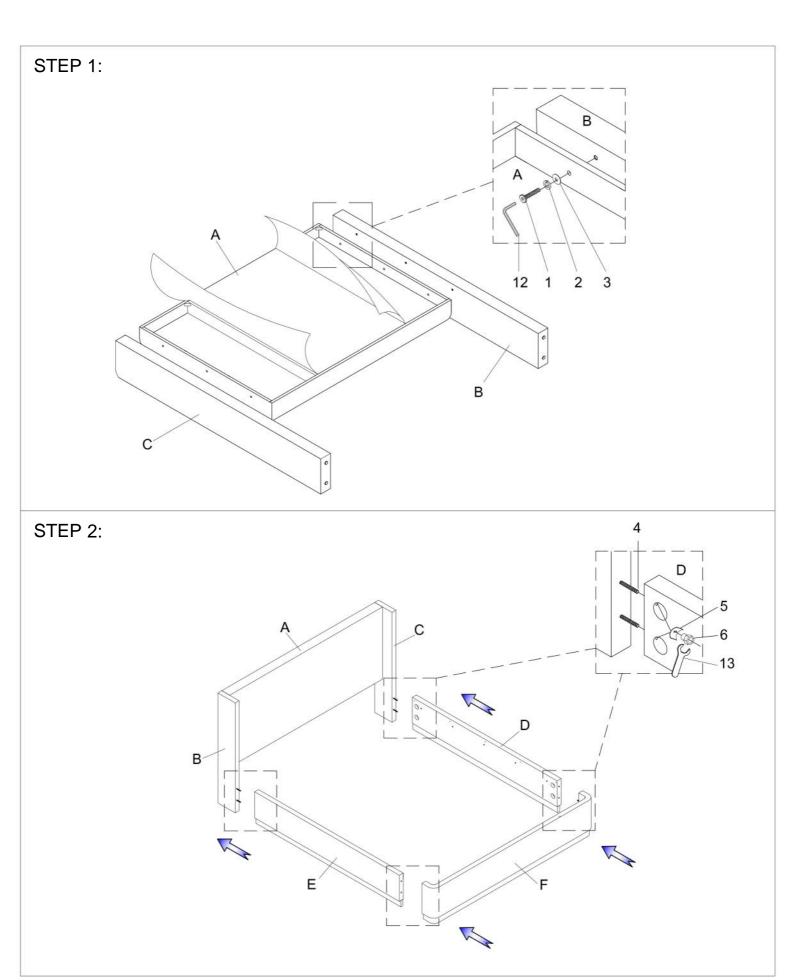
Screwdriver (Not Provided)

* DO NOT TIGHTEN BOLTS UNTIL COMPLETELY ASSEMBLED

MADE IN VIETNAM Page: 1/6



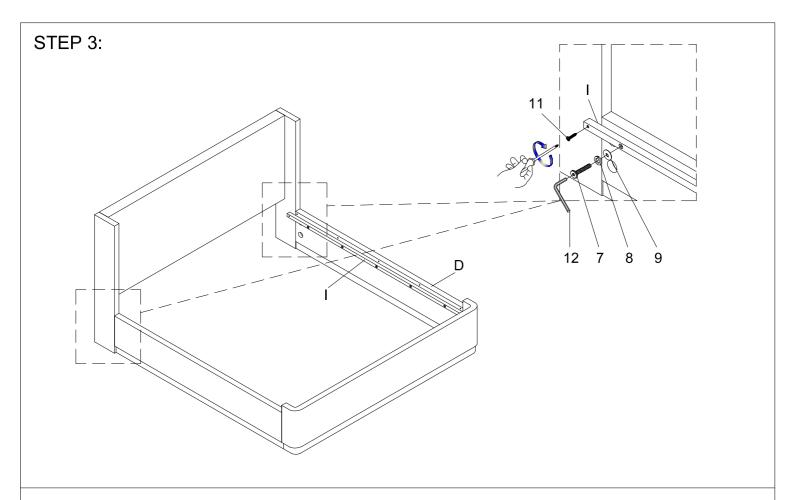
ITEM NO.: 2396BEK-1 /2396LGK-1 California/Eastern King Headboard 2396BEK-3CK / 2396LGK-3CK California King Footboard with Rails & Slats



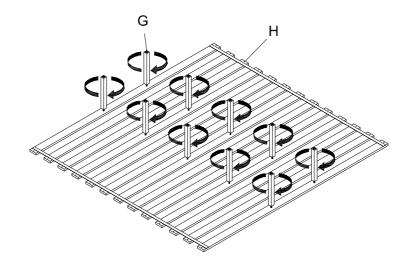
MADE IN VIETNAM Page: 2/6



ITEM NO.: 2396BEK-1 / 2396LGK-1 California/Eastern King Headboard 2396BEK-3CK / 2396LGK-3CK California King Footboard with Rails & Slats



STEP 4:

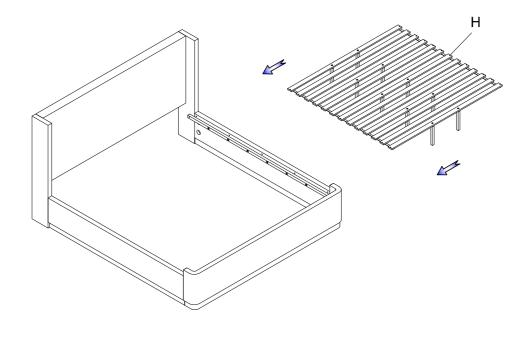


MADE IN VIETNAM Page: 3/6

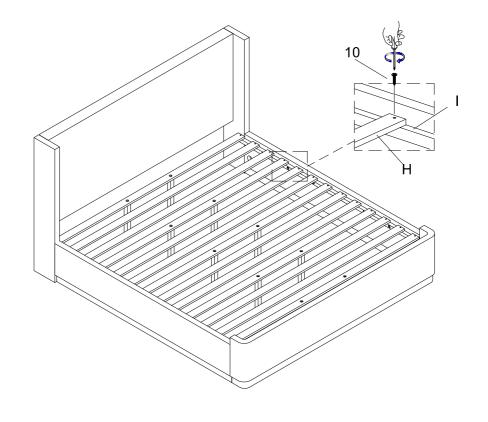


ITEM NO.: 2396BEK-1 / 2396LGK-1 California/Eastern King Headboard 2396BEK-3CK / 2396LGK-3CK California King Footboard with Rails & Slats





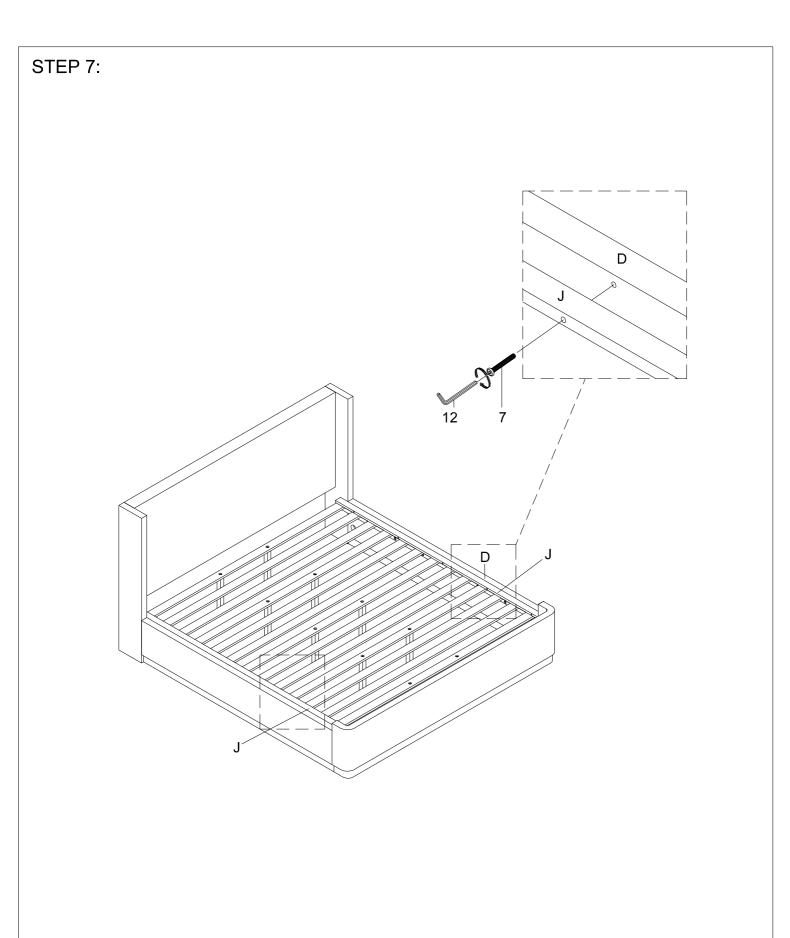
STEP 6:



MADE IN VIETNAM Page: 4/6



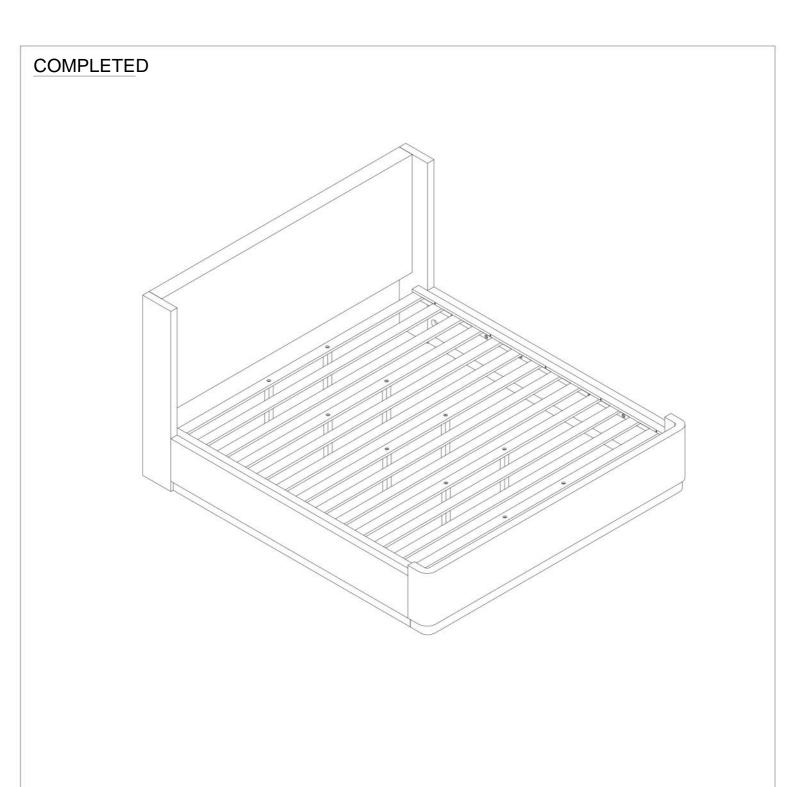
ITEM NO.: 2396BEK-1 / 2396LGK-1 California/Eastern King Headboard 2396BEK-3CK / 2396LGK-3CK California King Footboard with Rails & Slats



MADE IN VIETNAM Page: 5/6



ITEM NO.: 2396BEK-1 /2396LGK-1 California/Eastern King Headboard 2396BEK-3CK / 2396LGK-3CK California King Footboard with Rails & Slats



Care Instruction for Boucle Furniture

In order to maintain the original appearance of your boucle furniture, please follow below simple care procedures:

- Avoid exposing furniture directly to sunlight or heating and air conditioning outlets.
 Sunlight and or exposure to heating and air conditioning outlets will fade/damage boucle.
- Vacuum or wipe with a soft cloth to remove dust.
- Hardware may loosen over time. Periodically check to make sure all connection are tight, Re-tighten if necessary

4

For item use on wooden floor,hard surfaces or carpets,it is recommended to install protective pads under all legs and supports to avoid/prevent from damages/scratches and discoloration.

MADE IN VIETNAM Page: 6/6