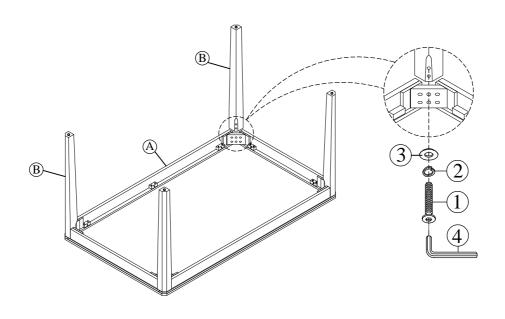
ASSEMBLY INSTRUCTION ITEM NO: SH1186: 6-PIECES PACK DINETTE SET

Thank you for purchasing this quality product. Be sure to check all packing material carefully for small parts that may have come loose inside the carton during shipment.


A Table Top 1PC	PARTS / TABLE				
	NO	Description	Sketch	Q'ty	
B Table leg 4PCS	A	Table Top		1PC	
	В	Table leg		4PCS	

	HARDWARE LIST / TABLE			
NO	Description	Sketch	Size	Q'ty
1	Long Bolt	<u> </u>	Ø5/16" x 60mm	8PCS
2	Lock Washer	<u></u>	Ø5/16"x13D x 2mm	8PCS
3	Flat Washer		Ø5/16"x19D x 2mm	8PCS
4	Allen Key		4mm	1PC

Step 1







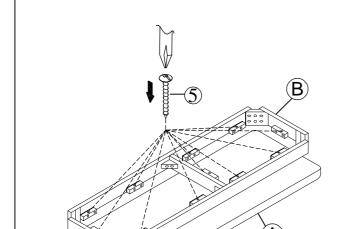
PAGE 1 OF 3 MADE IN VIETNAM

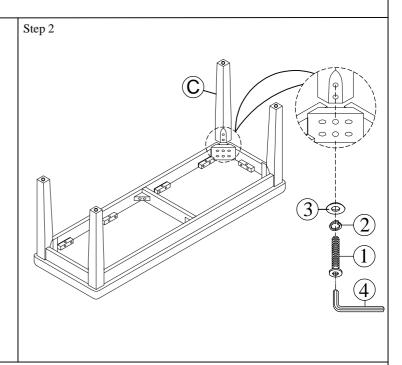
ASSEMBLY INSTRUCTION ITEM NO: SH1186: 6-PIECES PACK DINETTE SET

Thank you for purchasing this quality product. Be sure to check all packing material carefully for small parts that may have come loose inside the carton during shipment.

PARTS / BENCH				
NO	Description	Sketch	Q'ty	
A	Seat Cushion		1PC	
В	Seat Frame		1PC	
С	Leg		4PCS	

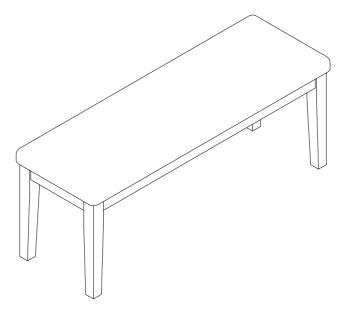
	HAI	RDWARE LIS	T / BENCH	
NO	Description	Sketch	Size	Q'ty
1	Long Bolt		Ø5/16" x 60mm	8PCS
2	Lock Washer	0	Ø5/16"x13D x 2mm	8PCS
3	Flat Washer	0	Ø5/16"x19D x 2mm	8PCS
4	Allen Key		4mm	1PC
5	Screw	<i>⊕</i>	#4"x25mm	11PCS







Step 1



PAGE 2 OF 3 MADE IN VIETNAM

ASSEMBLY INSTRUCTION ITEM NO: SH1186: 6-PIECES PACK DINETTE SET

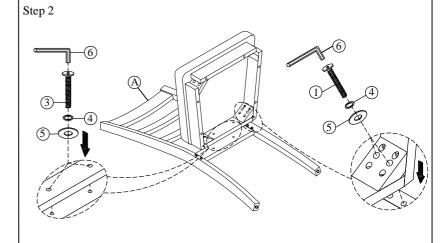
Thank you for purchasing this quality product. Be sure to check all packing material carefully for small parts that may have come loose inside the carton during shipment.

PARTS / CHAIR			
NO	Description	Sketch	Q'ty
A	Chair Back		1PC
В	Seat Frame		1PC
С	Seat Cushion	\Diamond	1PC
D	Front Leg		2PCS
•	*	•	

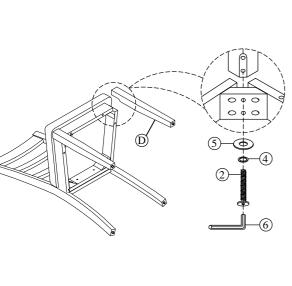
HARDWARE LIST / CHAIR				
NO	Description	Sketch	Size	Q'ty
1	Long Bolt		Ø1/4" x 75mm	4PCS
2	Medium Bolt		Ø1/4" x 50mm	4PCS
3	Short Bolt		Ø1/4" x 38mm	2PCS
4	Lock Washer	<u>o</u>	Ø1/4"x11D x 2mm	10PCS
5	Flat Washer		Ø1/4"x19D x 2mm	10PCS
6	Allen Key		4mm	1PC
7	Screws	Omm)	#4"x38mm	6PCS


1 7

Step 1



Step 3





DO NOT TIGHTEN BOLTS UNTIL COMPLETELY ASSEMBLED.

It is recommended to install protective pads under all legs and supports to avoid damage or scratches when placing furniture on a wood floor or other hard surface, and to limit indentation and prevent discoloration if placing on carpet.

PAGE 3 OF 3 MADE IN VIETNAM